Kingbright

KPA-3010EC

3.0 x 1.0 mm Right Angle SMD Chip LED Lamp



DESCRIPTION

• The High Efficiency Red source color devices are made with Gallium Arsenide Phosphide on Gallium Phosphide Orange Light Emitting Diode

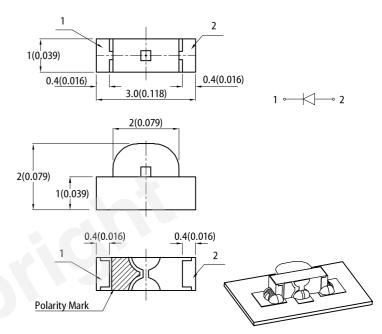
FEATURES

- 3.0 x 2.0 x 1.0 mm right angle SMD LED, 1.0 mm thickness
- Low power consumption
- · Wide viewing angle
- · Ideal for back light and indicator
- Package: 2000 pcs / reel
- Moisture sensitivity level: 3
- · Tinned pads for improved solderability
- · Halogen-free
- · RoHS compliant

APPLICATIONS

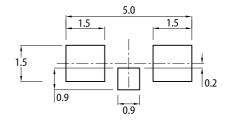
- Backlight
- · Status indicator
- Home and smart appliances
- · Wearable and portable devices
- · Healthcare applications

PACKAGE DIMENSIONS



RECOMMENDED SOLDERING PATTERN

(units : mm; tolerance : \pm 0.1)



- Notes:

 1. All dimensions are in millimeters (inches).

 2. Tolerance is ±0.15(0.006") unless otherwise noted.

 3. The specifications, characteristics and technical data described in the datasheet are subject to change without prior notice.
- 4. The device has a single mounting surface. The device must be mounted according to the specifications.

SELECTION GUIDE

| Part Number | Emitting Color (Material) | Lens Type | Iv (mcd) @ 20mA [2] | | Viewing Angle [1] | |
|-------------|--------------------------------------|-------------|---------------------|------|-------------------|--|
| | | | Min. | Тур. | 201/2 | |
| KPA-3010EC | ■ High Efficiency Red (GaAsP/GaP) | Water Clear | 8 | 15 | | |
| | | | *3 | *6 | 120° | |

Notes.

1. 61/2 is the angle from optical centerline where the luminous intensity is 1/2 of the optical peak value.

2. Luminous intensity / luminous flux: +/-15%.

* Luminous intensity value is traceable to CIE127-2007 standards.





ELECTRICAL / OPTICAL CHARACTERISTICS at T_A=25°C

| Parameter | Symbol | Faritting Colon | Value | | l lmit |
|---|---------------------------------|---------------------|-------|------|--------|
| Parameter | | Emitting Color | Тур. | Max. | Unit |
| Wavelength at Peak Emission I _F = 20mA | λ_{peak} | High Efficiency Red | 627 | - | nm |
| Dominant Wavelength I _F = 20mA | λ _{dom} ^[1] | High Efficiency Red | 617 | - | nm |
| Spectral Bandwidth at 50% Φ REL MAX I _F = 20mA | Δλ | High Efficiency Red | 45 | - | nm |
| Capacitance | С | High Efficiency Red | 15 | - | pF |
| Forward Voltage I _F = 20mA | V _F ^[2] | High Efficiency Red | 2.0 | 2.5 | V |
| Reverse Current (V _R = 5V) | I _R | High Efficiency Red | - | 10 | μА |
| Temperature Coefficient of λ_{peak} $I_F=20mA,\ -10^{\circ}C \leq T \leq 85^{\circ}C$ | $TC_{\lambda peak}$ | High Efficiency Red | 0.13 | - | nm/°C |
| Temperature Coefficient of λ_{dom} I _F = 20mA, -10°C \leq T \leq 85°C | TC_{\lambdadom} | High Efficiency Red | 0.06 | - | nm/°C |
| Temperature Coefficient of V_F $I_F = 20mA$, $-10^{\circ}C \le T \le 85^{\circ}C$ | TC _V | High Efficiency Red | -1.9 | - | mV/°C |

ABSOLUTE MAXIMUM RATINGS at $T_A=25$ °C

| Parameter | Symbol | Value | Unit |
|--|--------------------------------|------------|------|
| Power Dissipation | P _D | 75 | mW |
| Reverse Voltage | V_R | 5 | V |
| Junction Temperature | T _j | 125 | °C |
| Operating Temperature | T _{op} | -40 to +85 | °C |
| Storage Temperature | T _{stg} | -40 to +85 | °C |
| DC Forward Current | I _F | 30 | mA |
| Peak Forward Current | I _{FM} ^[1] | 160 | mA |
| Electrostatic Discharge Threshold (HBM) | - | 8000 | V |
| Thermal Resistance (Junction / Ambient) | R _{th JA} [2] | 590 | °C/W |
| Thermal Resistance (Junction / Solder point) | R _{th JS} [2] | 410 | °C/W |

Notes:
1. 1/10 Duty Cycle, 0.1ms Pulse Width.
2. $R_{lh,JA}$, $R_{lh,JS}$ Results from mounting on PC board FR4 (pad size \geq 16 mm² per pad).
3. Relative humidity levels maintained between 40% and 60% in production area are recommended to avoid the build-up of static electricity – Ref JEDEC/JESD625-A and JEDEC/J-STD-033.



Notes.

1. The dominant wavelength (λd) above is the setup value of the sorting machine. (Tolerance λd:±1nm.)

2. Forward voltage: ±0.1V.

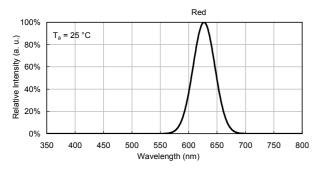
3. Wavelength value is traceable to CIE127-2007 standards.

4. Excess driving current and / or operating temperature higher than recommended conditions may result in severe light degradation or premature failure.

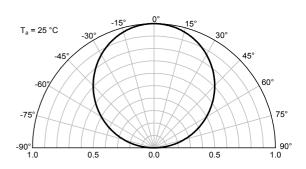
Kingbright

TECHNICAL DATA

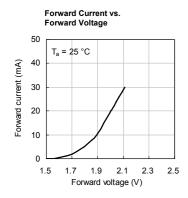
RELATIVE INTENSITY vs. WAVELENGTH

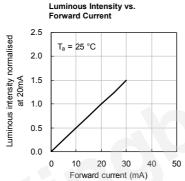


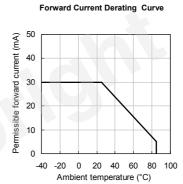
SPATIAL DISTRIBUTION

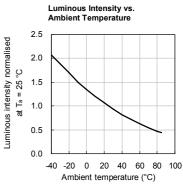


HIGH EFFICIENCY RED

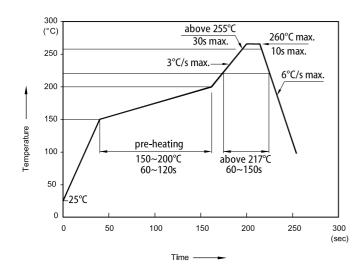








REFLOW SOLDERING PROFILE for LEAD-FREE SMD PROCESS



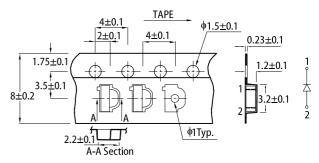
- Notes:

 1. Don't cause stress to the LEDs while it is exposed to high temperature.

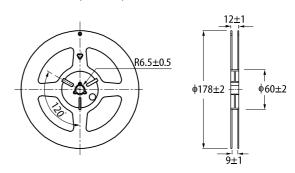
 2. The maximum number of reflow soldering passes is 2 times.

 3. Reflow soldering is recommended. Other soldering methods are not recommended as they might cause damage to the product.

TAPE SPECIFICATIONS (units:mm)

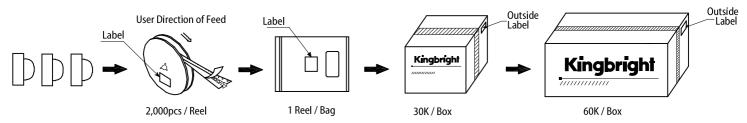


REEL DIMENSION (units: mm)



Kingbright

PACKING & LABEL SPECIFICATIONS





PRECAUTIONARY NOTES

- The information included in this document reflects representative usage scenarios and is intended for technical reference only.
- The part number, type, and specifications mentioned in this document are subject to future change and improvement without notice. Before production usage customer should refer to the latest datasheet for the updated specifications.
- When using the products referenced in this document, please make sure the product is being operated within the environmental and electrical limits specified in the datasheet. If customer usage exceeds the specified limits, Kingbright will not be responsible for any subsequent issues.

 The information in this document applies to typical usage in consumer electronics applications. If customer's application has special reliability requirements or have life-threatening liabilities, such as automotive or medical usage, please consult with Kingbright representative for further assistance.

- The contents and information of this document may not be reproduced or re-transmitted without permission by Kingbright. All design applications should refer to Kingbright application notes available at https://www.Kingbright.com/application.not

